



Data sheet

Hydraulic data

Maximum operating pressure PN	16 bar
Min. fluid temperature T_{\min}	-20 °C
Max. fluid temperature $T_{\rm max}$	140 °C
Min. ambient temperature T_{\min}	-15 °C
Max. ambient temperature $T_{\rm max}$	40 °C

Motor data

Mains connection	3~400 V, 50 Hz
Voltage tolerance	±10 %
Rated power P ₂	5.5 kW
Motor efficiency class	IE3
Rated current $I_{\rm N}$	10.6 A
Rated speed <i>n</i>	2930 1/min
Power factor $cos \ arphi_{100}$	0.78
Insulation class	F
Protection class motor	IP55

Installation dimensions

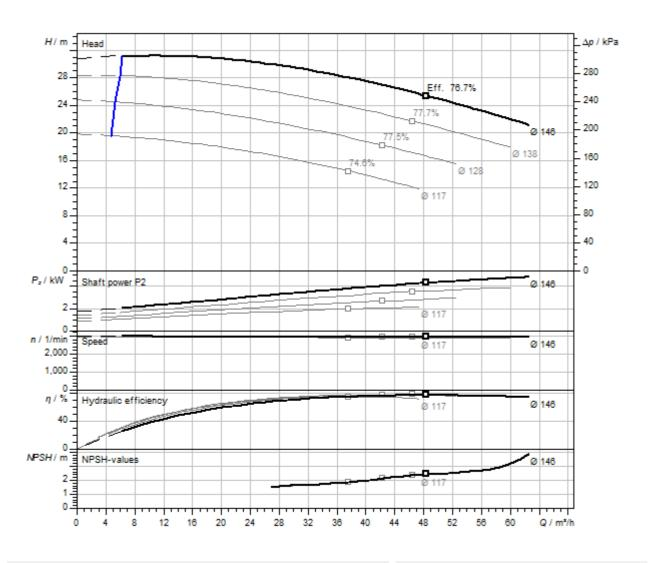
Pipe connection on the suction side <i>DNs</i>	DN 65
Pipe connection on the discharge side <i>DNd</i>	DN 40

Materials

Pump housing	5.1301/EN-GJL-250 KTL-coated
Impeller	Grey cast iron
Shaft	Stainless steel
Mechanical seal	AQ1EGG
Lantern	Grey cast iron



Pump curves

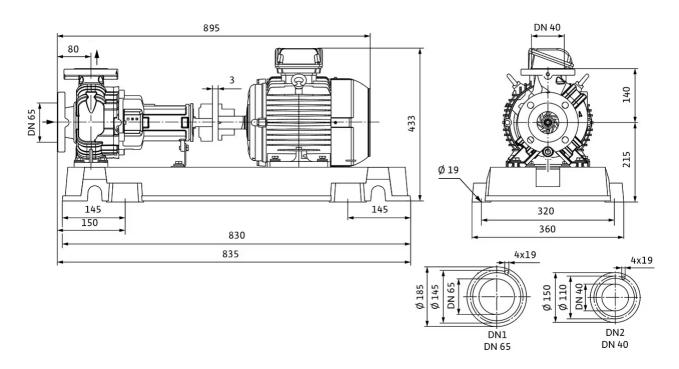


Standard	ISO 9906 3B
Fluid media	Water 100 %
Fluid temperature	20.00 °C
speed at duty point	2,949 1/min
Impeller diameter	146 mm

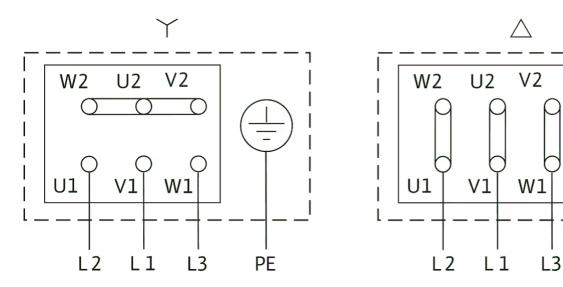


Dimensions and dimensions drawings

Atmos GIGA-N 40/125-5,5/2-P5



Wiring diagram



 $\Delta\text{:}$ Connection diagram delta connection

Y: Connection diagram star connection

Motor protection switch required on-site. Check the direction of rotation! To change the direction of rotation, exchange any two phases.

P₂≤ 3 kW 3~400 V Y

3~230 V ∆

P₂≥ 4 kW 3~690 V Y

3~400 V *L*

After removing the bridges, $Y-\Delta$ start is possible.

PE



Tender text

Single-stage centrifugal pump as baseplate pump in accordance with EN 733, with axial suction ports and radial pressure ports for installation on a base. Pump with support foot and flanged bearing bracket, coupling, coupling guard and motor mounted to same baseplate.

IEC motor with 3 PTC thermistor sensors. Shaft sealing with bidirectional bellows mechanical seal. Grey cast iron housing, stainless steel shaft, grey cast iron impeller. Cataphoretic coating as standard for all cast iron components in contact with fluid.

Coupling variants:

- > Spacer coupling (standard)
- > Elastic coupling (variant P5, at a reduced price)

Impeller variants (for an additional charge):

- > Bronze
- > Stainless steel

NOTICE

The elastic coupling does not contain a spacer.

The spacer coupling is an elastic coupling with a spacer. The spacer reduces maintenance costs, and further motor orientation when changing the mechanical seal is not necessary.

Materials

Pump housing	5.1301/EN-GJL-250 KTL-coated
Impeller	Grey cast iron
Lantern	Grey cast iron
Shaft	Stainless steel
Shaft seal	AQ1EGG

Operating Data

Min. fluid temperature T_{\min}	-20 °C
Max. fluid temperature $T_{\rm max}$	140 °C
Maximum operating pressure <i>p</i>	16.0 bar
Max. ambient temperature T_{max}	40 °C
Minimum efficiency index (MEI)	≥0.4

Motor data

Mains connection	3~400 V, 50 Hz
Voltage tolerance	±10 %
Motor efficiency class	IE3
Rated power P ₂	5500 W
Rated speed <i>n</i>	2930 1/min
Rated current $I_{\rm N}$	10.6 A
Power factor $\cos \varphi_{100}$	0.78
Motor efficiency 50% $\eta_{\rm M}$ 50%	86.9 %
Motor efficiency 75% $\eta_{\rm M}$ 75%	88.7 %
Motor efficiency 100% $\eta_{ m M}$ 100%	89.4 %
Protection class	IP55
Insulation class	F

Installation dimensions

Pipe connection on the suction side <i>DNs</i>	DN 65
Pipe connection on the discharge side <i>DNd</i>	DN 40

Ordering information

Article number	6086721
Product description	Atmos GIGA-N 40/125-5,5/2-P5
Net weight, approx. <i>m</i>	150 kg
Brand	Wilo