



## **Data sheet**

#### **Product data**

Product descr	ription	Helix V 403-1/16/E/S/400	0-50
Hydraulic d	ata		

Minimum efficiency index (MEI)	≥0.7
Maximum inlet pressure <i>p inl</i>	10 bar
Maximum operating pressure PN	16 bar
Discharge port	G 1
Min. fluid temperature $T_{\min}$	-30 °C
Min. fluid temperature $T_{\min}$ Max. fluid temperature $T_{\max}$	-30 °C 120 °C

#### **Motor data**

Mains connection	3~400 V, 50 Hz
Voltage tolerance	±10 %
Rated power P <sub>2</sub>	0.37 kW
Motor efficiency class	IE2
Activation type	Direct On Line (DOL)
Rated current $I_{N}$	0.95 A
Rated speed <i>n</i>	2900 1/min
Power factor $cos \ arphi_{100}$	0.91
Motor efficiency 50% $\eta_{ m M}$ 50%	65.4 %
Motor efficiency 75% $\eta_{\rm M}$ 75%	65.6 %
Motor efficiency 100% $\eta_{ m M}$ 100%	64.7 %
Insulation class	F
Protection class motor	IP55

### Materials

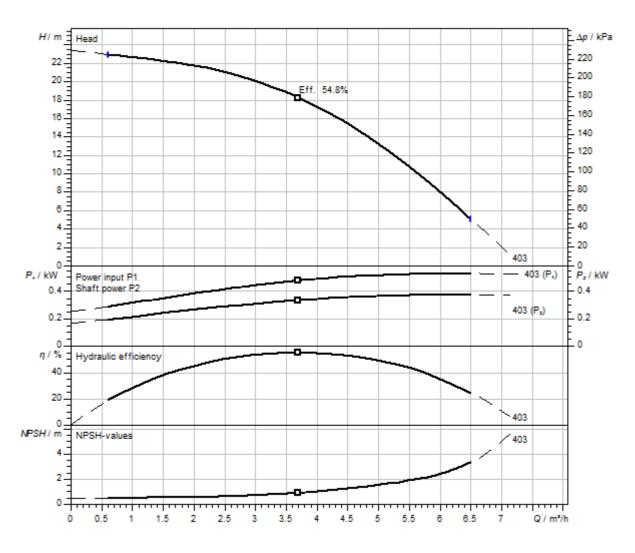
Pump housing	Stainless steel
Impeller	Stainless steel
Shaft	Stainless steel
Mechanical seal	BQ1EGG
Gasket material	EPDM
Stage chamber material	Stainless steel

## **Installation dimensions**

Pip	pe connection on the suction side <i>DNs</i>	G 1
Pip	pe connection on the discharge side <i>DNd</i>	G 1



## **Pump curves**

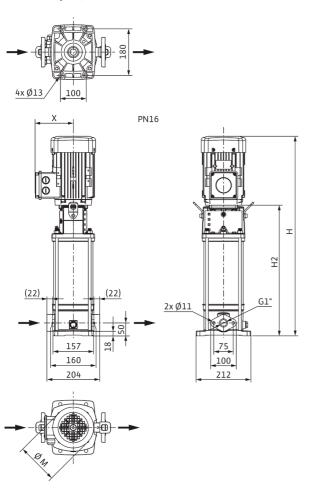


Fluid media	Water 100 %
Fluid temperature	20.00 °C
speed at duty point	2,932 1/min



# **Dimensions and dimensions drawings**

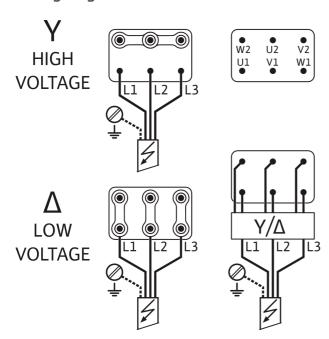
# Helix V 2/V4, PN 16



Dimensions H	560 mm
Dimensions H1	128 mm
Dimensions L1	102 mm
Dimensions X	119 mm
Dimensions $\emptyset$ $g$	138 mm
Pipe connection on the suction side <i>DNs</i>	G 1
Pipe connection on the discharge side <i>DNd</i>	G 1
Motor diameter <i>X</i>	121 mm
Dimensions H2	336 mm



# Wiring diagram





#### **Tender text**

Highly efficient high-pressure multistage centrifugal pump in vertical design with in-line connections.

The non self-priming high-pressure multistage centrifugal pump has a compact overall design and is particularly efficient and easy to maintain. The pump shaft and the motor shaft of the IEC standard motor are connected by means of a clamp coupling.

A separate lantern roller bearing ensures optimum admission of axial thrusts. Intermediate bearings in the hydraulics and corrosion-resistant shaft due to stainless steel sleeve ensure a long service life. Special, permanently attached lifting eyes enable easy pump installation.

The pump is suitable for water supply, water distribution and pressure boosting, industrial recirculation systems, process water and closed cooling circuits. It can also be used in fire extinguishing systems, washing systems as well as for irrigation.

#### Special features/product advantages

- > Efficiency-optimised, laser-welded 2D/3D hydraulics, flow and degassing optimised
- > Corrosion-resistant impellers, guide vanes and stage housings
- > Flow and NPSH-optimised pump housing
- Maintenance-friendly design with particularly robust coupling guard
- > Drinking water approval for pumps with parts that come in contact with the fluid made of stainless steel (EPDM version)

#### Scope of delivery

- > Wilo-Helix V high-pressure multistage centrifugal pump
- > Installation and operating instructions
- > PN16 version with oval flanges: Stainless steel counter flanges with the corresponding screws, nuts and gaskets

#### **Design notes**

- Motor protection for 3-phase motor is to be provided on request or onsite
- > Single-phase AC motor equipped with built-in thermal motor protection and capacitor
- > In its standard position, the terminal box is aligned with the suction flange, but this can be changed if necessary
- > The Wilo-Helix V is equipped with a user-friendly mechanical seal in a cartridge design and standard gasket for easy maintenance
- > The spacer coupling (from ≥ 7.5 kW) allows the mechanical seal to be replaced without removing the motor
- > The flexible lantern design, which is available in two alignments, enables direct access to the mechanical seal
- > For pump versions PN16, PN25 and Pmax = 30 bar, round counter flanges in cast iron or stainless steel, screws, nuts and gaskets are available as accessories
- > Bypass sets are available as accessories
- The Wilo-Helix V(F) VdS certified version upon request

#### **Operating Data**

### Product data

Min. fluid temperature $T_{\min}$	-30 °C
Max. fluid temperature $T_{\rm max}$	120 °C
Min. ambient temperature $T_{\min}$	-15 °C
Max. ambient temperature $T_{\rm max}$	50 °C
Maximum operating pressure PN	16 bar
Maximum inlet pressure <i>p inl</i>	10 bar
Minimum efficiency index (MEI)	≥0.7



## **Motor data**

Mains connection	3~400 V, 50 Hz
Voltage tolerance	±10 %
Rated power P <sub>2</sub>	0.37 kW
Motor efficiency class	IE2
Rated current $I_{\rm N}$	0.95 A
Rated speed <i>n</i>	2900 1/min
Power factor $cos\ arphi_{100}$	0.91
Motor efficiency 50% $\eta_{\rm M}$ 50%	65.4 %
Motor efficiency 75% $\eta_{\rm M}$ 75%	65.6 %
Motor efficiency 100% $\eta_{ m M}$ 100%	64.7 %
Insulation class	F
Protection class	IP55

## Materials

Pump housing	Stainless steel
Impeller	Stainless steel
Shaft	Stainless steel
Shaft seal	BQ1EGG
Gasket material	EPDM
Stage chamber material	Stainless steel

### **Installation dimensions**

Pipe connection on the suction side <i>DNs</i>	
Pipe connection on the discharge side <i>DNd</i>	G 1

# Ordering information

Brand	Wilo
Product description	Helix V 403-1/16/E/S/400-50
Net weight, approx. <i>m</i>	17.4 kg
Article number	4201366